

S LO T R A V E L E R

SOLO TRAVEL TRENDS REPORT

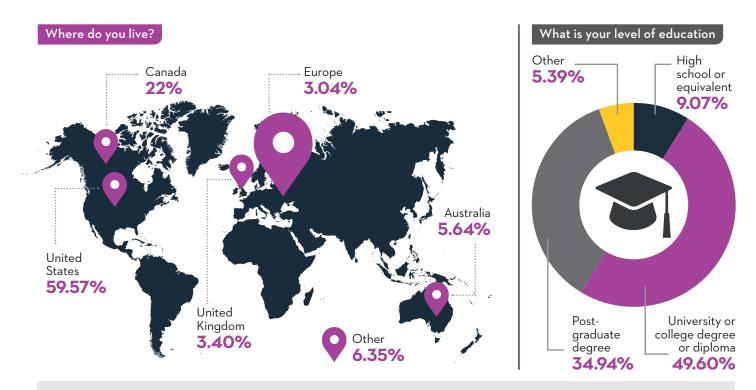
This report is based on 1,118 responses to the 2018 Reader Survey conducted by Solo Traveler, the online resource and community for those who travel alone. While most studies of the solo travel market extract information from a general pool of travelers, this survey was completed by people who currently travel solo. It, therefore, provides a deeper understanding of the choices that solo travelers make and why. It should be noted that while the respondents to this survey were overwhelmingly over 55, the readership of Solo Traveler is made up of 40% millennials with 30% in the 45+ category.

For more information contact Janice Waugh at janice@solotravelerworld.com or Nick Roberti at Nick.Roberti@gtouring.ca

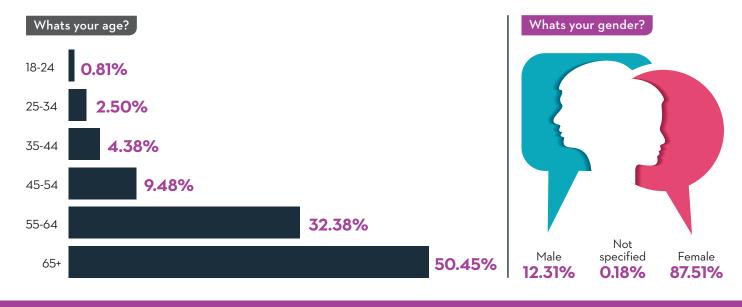
www.solotravelerworld.com

www.justyou.com











Why do you choose to travel on an escorted tour holiday?

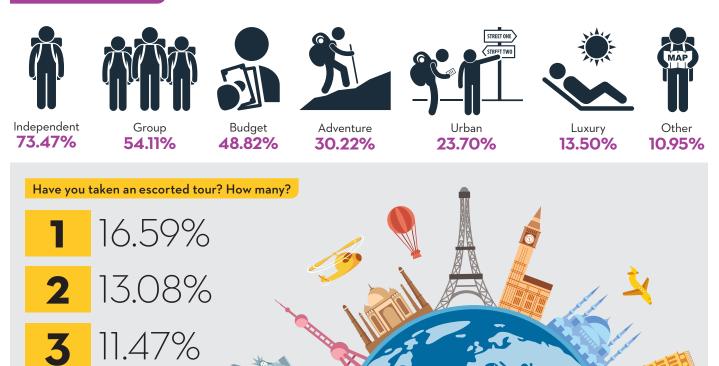
I can travel to destinations that I wouldn't be confident to book myself.	50.53%
Local guides help me to really understand the history and the culture of the destination.	49.04%
I can relax and enjoy, as I know everything is taken care of by the tour manager.	46.81%
Travel in the safety of a group.	36.06%
It takes the hassle out of planning.	35.32%
Have an adventure, experience something new i.e. different cultures	29.68%
Visit a destination on my 'must see' list	24.68%
Other	18.51%
l like having a 24 hour/ 7 days a week emergency helpline if things do go wrong.	12.23%
I prefer to travel on holidays crafted by destination experts.	7.13%

What's your travel style?

31.09%

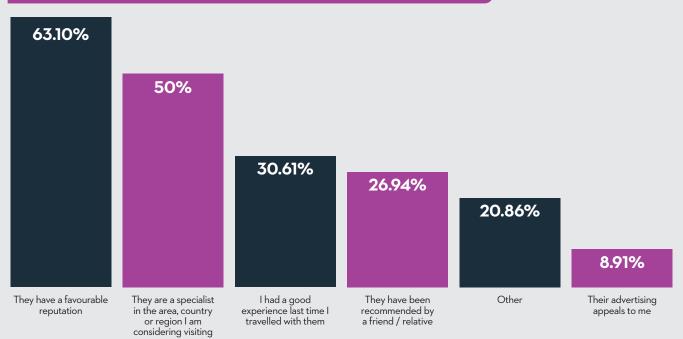
27.77%

NONE





When choosing a solo travel tour company, what strongly influences your decision?



What type of vacations do you prefer to take?



Escorted tour 47.15%



River Cruise 33.97%





City break **42.69%**



Beach 31.50%



All Inclusive Resort **19.07%**



Walking/Hiking 40.70%



Rail **37.76%**

Ocean Cruise

28.46%



Education - Cooking, painting, language classes **36.43%**



Adventure **29.41%**



Christmas and New Year Break 16.13%



Wildlife/Safari **29.60%**



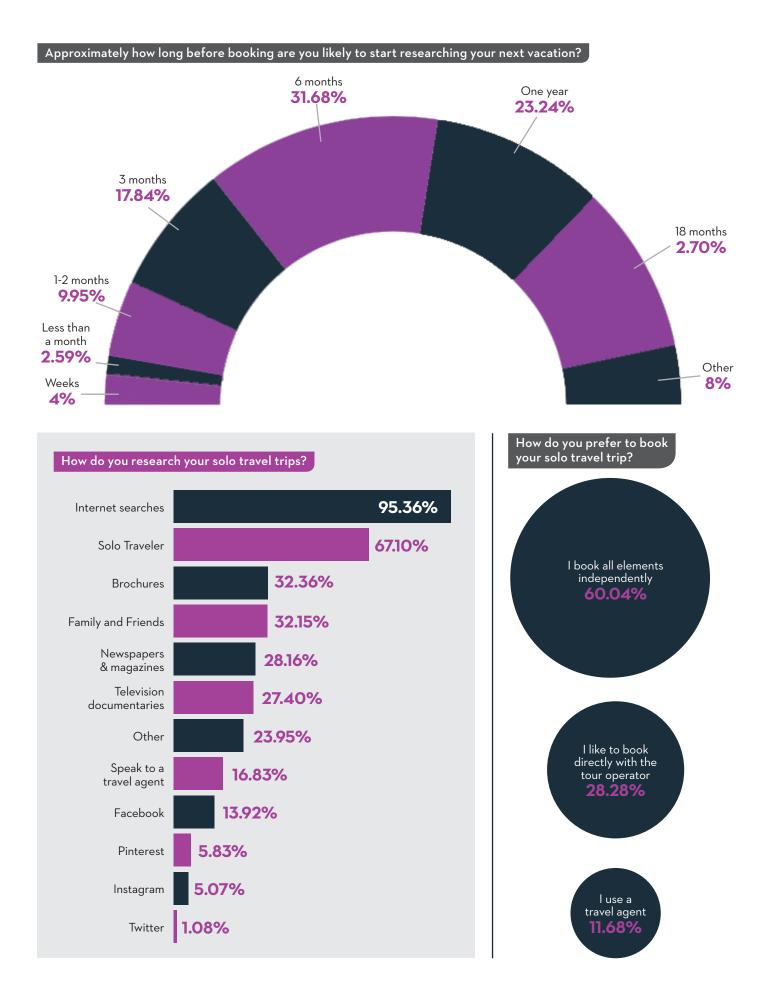
Sporting/Golf 2.75%



Short break **26.76%**



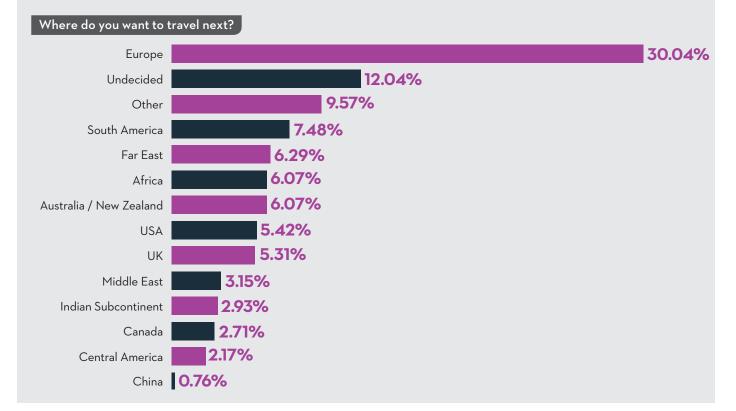






How many trips are you planning to take in the next 12 months?





What time of year do you prefer to travel solo?

JAN	I I I I I I	MAR	APR	MAY	JUN
24.58%	29.45%	33.07%	44.85%	47.79%	26.39%
JUL	AUG	SEP	OCT	NOV	DEC
1 8.91%	20.72%	55.27%	ост 56.96%	30.80%	DEC 21.63%



How many vacations/trips have you taken in the last 12 months?



In your ideal world, what would you like more of as a solo traveler?



Tours, cruises, resorts with no single supplements **81.50%**



Hotels with single rooms or rates for solo travelers **81.07%**



More single supplement-free cruise options **50.38%**



Communal tables at restaurants **31.12%**

2

Welcome receptions for solo travelers on tours, cruises and at hotels **25.46%**



What subjects are you most interested in on Solo Traveler? In order of priority.

